
Agile Desks

New Zealand's most versatile workstation system - that's why we call it 'Agile'. Agile's understated simplicity allows users to alternate between seated and standing work positions.



FEATURES

- Commercial-grade 25mm construction finished in melamine with 2mm PVC edge.
- Frames are available in two configurations single and shared with your choice of powdercoat finish.
- Compatible with Studio50 screens (with or without cable management).
- Optional cable trays are available.
- Winder: Handle folds away when not in use.
- Electric: Smooth silent path so no co-worker disturbance or irritation.
- Electric 2 column: Single motor and digital height readout with 4 point memory.

- Electric 3 column: Twin motor, anti-collision protection, easy install with folded leg system and digital height readout with soft-touch 2 point memory handset.
- Add additional functionality to your electric desk by upgrading to a bluetooth adaptor (control your desk via iOS or Android device). Estimated arrival early 2023.





Melamine / PVC Edge

Silver

White



Nordic Maple Atlantic Oak

Black

🤨 KNIGHT

knightgroup.co.nz

Agile Desks



Fixed

- 1800w x 800d
- 1500w x 800d • 1200w x 700d
- Height 715mm*



Winder

- 1800w x 800d
- 1500w x 800d • 1200w x 700d
- Adjustable height 680 1130mm*
- Up and down speed 5mm/turn
- 100kg weight rating



Electric 2 Column BIFM

- 1800w x 800d
- 1500w x 800d
- 1200w x 700d
- Adjustable height 680 1130mm*
- Single motor
- Up and down speed 22mm/sec
- 120kg weight rating

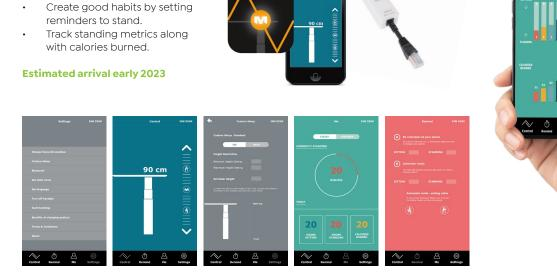
* Height measurements include worktops.



Electric 3 Column BIFMA

- 1800w x 800d
- 1500w x 800d
- 1200w x 700d
- Adjustable height 640 1290mm* • Twin motor
- Up and down speed 35mm/sec
- 140kg weight rating









Bluetooth Upgrade NEW

Personalise & control your . desk via the mobile app.








Agile Workstations

New Zealand's most versatile workstation system - that's why we call it 'Agile'. Agile's understated simplicity allows users to alternate between seated and standing work positions.



FEATURES


- . Commercial-grade 25mm construction finished in melamine with 2mm PVC edge.
- Frames are available in single user configuration with . your choice of powdercoat finish.
- Compatible with Studio50 screens (with or without cable ٠ management).
- Optional cable trays are available for 90°, worksurface • fixing trays for 120°.
- Electric: Smooth silent path so no co-worker disturbance or irritation.
- Electric 2 column: Single motor and digital height readout with 4 point memory.

- Electric 3 column: Triple motor, anti-collision protection, . easy install with folded leg system and digital height readout with soft-touch 2 point memory handset.
- 120° available with White worktop only. .
- Add additional functionality to your electric desk by upgrading to a bluetooth adaptor (control your desk via iOS or Android device). Estimated arrival early 2023.











White P/C Silver P/C White Nordic Maple

Agile Workstations



Fixed

- 1800 x 1800w x 700d
- 1500 x 1500 w x 700d
- Height 715mm*
- Desk & return frame with workstation worktop



Winder

- 1800 x 1800w x 700d
- 1500 x 1500w x 700d
- Adjustable height 680 1130mm*
 Up and down speed 5mm/turn
- Op and down speed sm
 100kg weight rating
- Desk & return frame with workstation worktop



Electric 2 Column

- 1800 x 1800w x 700d
- 1500 x 1500 w x 700d
- Adjustable height 680 1130mm*
- Single motor up and down speed 22mm/sec
- 120kg weight rating
- + Desk & return frame with workstation worktop

* Height measurements include worktops.





Electric 3 Column BIFMA

- 1200 x 1200 w x 700d 120°
- 1800 x 1800w x 700d 90°
- 1500 x 1500w x 700d 90°
- Adjustable height 640 1290mm*
- Triple motor up and down speed 30mm/sec140kg weight rating
- Standard workstation frame



Bluetooth Upgrade 🛛 🔍

- Personalise & control your desk via the mobile app.
- Create good habits by setting reminders to stand.
- Track standing metrics along with calories burned.

Estimated arrival early 2023







