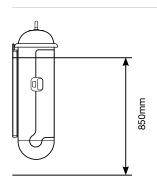
# Pod<sup>™</sup> Petite



Back wall installation

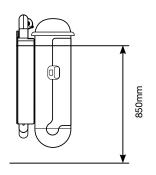
## Pod™ Petite manual

Recommended specifications



## Pod™ Petite auto

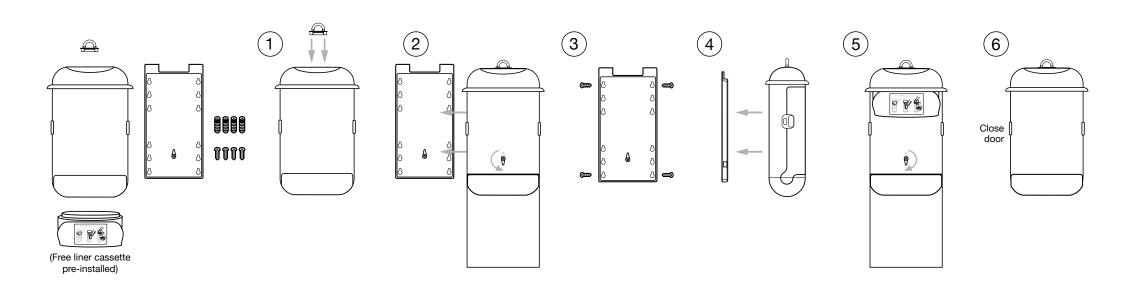
Recommended specifications



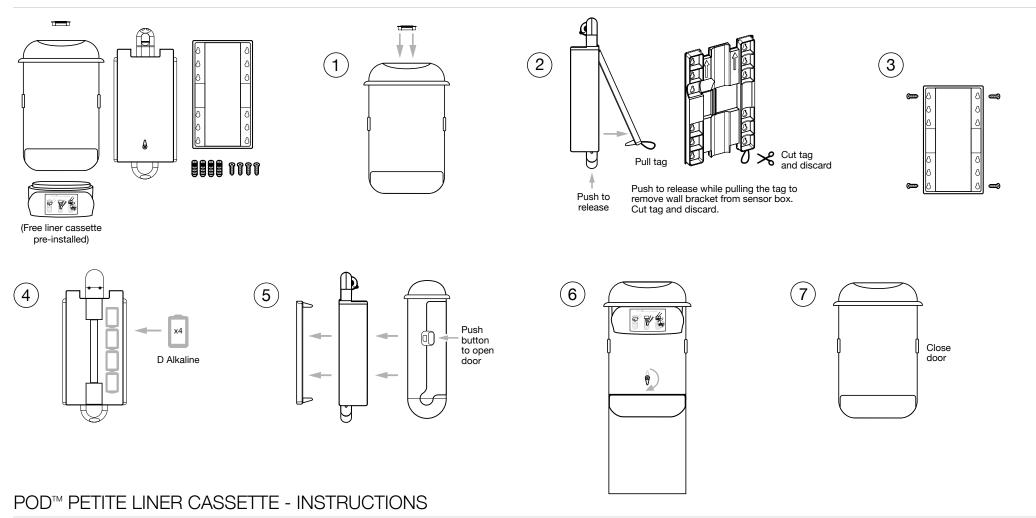
#### Important:

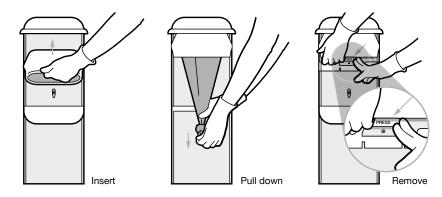
Wall bracket/sensor box wall plate should be positioned at a height of approximately 850mm above floor for best results. Secure into a wall stud. Use wall anchors if a wall stud cannot be located.

## POD™ PETITE MANUAL - INSTALLATION INSTRUCTIONS



## POD™ PETITE AUTO - INSTALLATION INSTRUCTIONS





## www.sanipod.com

For installation videos and support visit http://www.sanipod.com/tools-and-support/